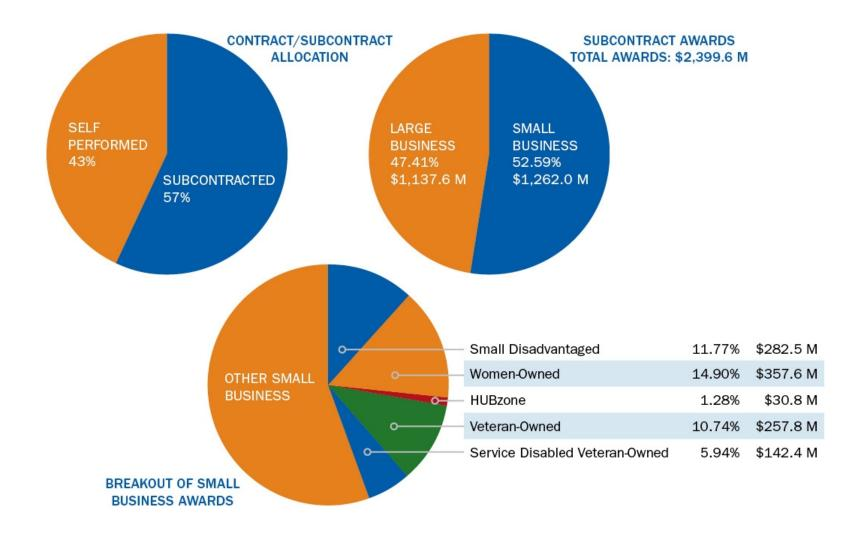
URS Federal Markets

◆ FY '10 Federal Revenue	\$4.2 B
◆ FY '10 Federal Procurement	\$2.4 B
Procurement as % of Federal Revenue	57%
Subcontracting Plans (FAR 52.219-9)	238
 eSRS SSR Contracting Entities 	97
◆ SB Utilization as % of Federal Revenue	30%
◆ SB Utilization as % of Procurement	53%

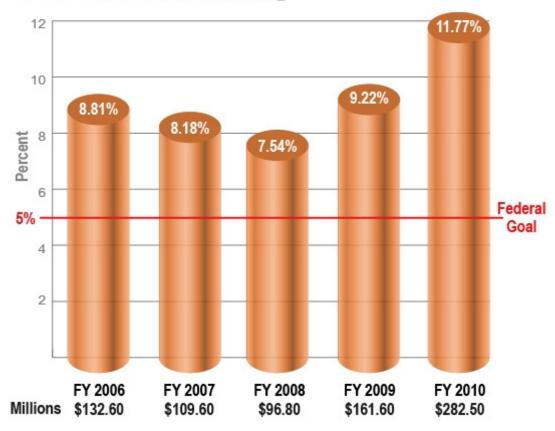
FY 2010 Small Business Awards



Small Disadvantaged Business

 Almost tripled SDB participation from \$96 million in 2008 to \$282.5 million in 2010

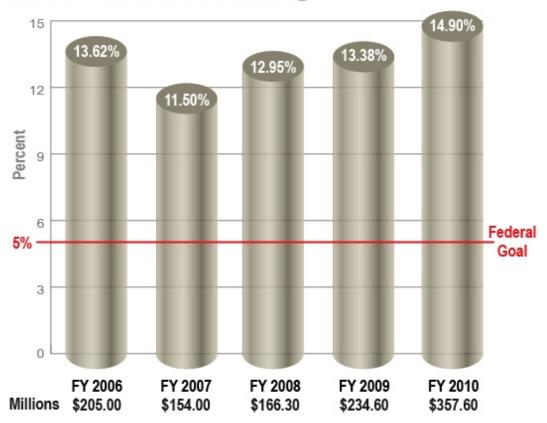
SDB Subcontracting



Woman-owned Small Business

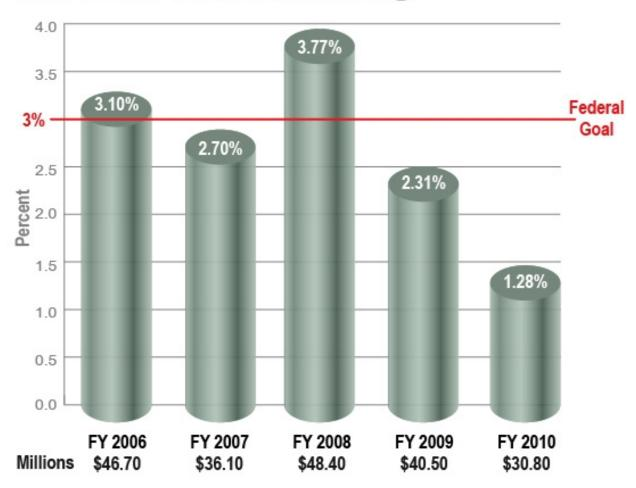
 More than doubled WOSB participation from \$166.3 million to \$357.6 million in the past three years

WOSB Subcontracting



HUBZone

HUBzone Subcontracting

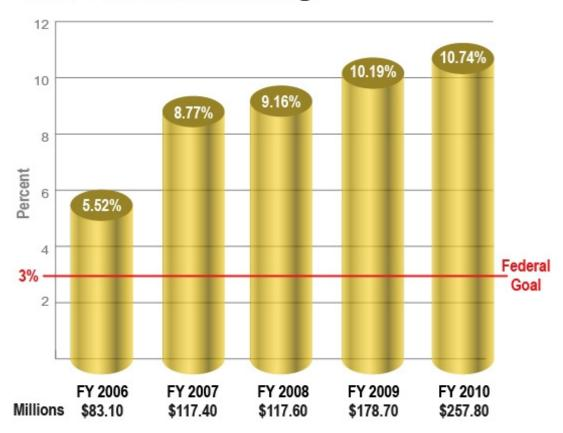




Veteran-owned

 Doubled Veteran-owned SB participation from \$117.6 million to \$257.4 million

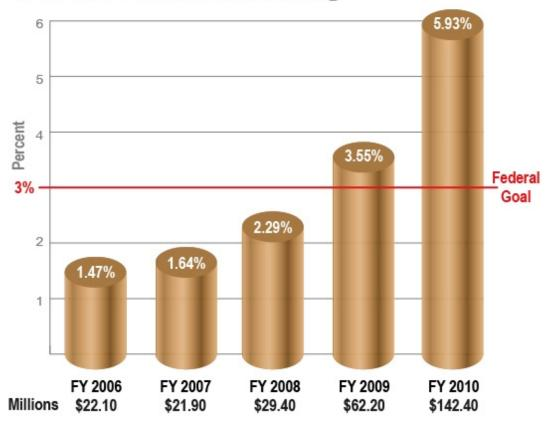
VOSB Subcontracting



Service-disabled Veteran-owned

 Quadrupled Service-disabled veteran-owned participation from \$29.5 million to \$142.4 million in three years

SDVOSB Subcontracting



DOE Sites

- Second largest prime contractor
- Operating and managing at the following DOE sites:
 - National Energy Technology Laboratory
 - Savannah River Remediation LLC
 - Washington Closure Hanford
 - Washington River Protection Solutions LLC
 - Washington TRU Solutions LLC
 - West Valley Demonstration Project



Websites and Contact Information

www.urs.com

www.urs.com/abouturs/smallbusiness/supplierdiversity/contacts